Catalog # NC1-H5257



#### Synonym

NCR1,LY94,CD335,NK-p46,hNKp46

#### Source

Human NKp46, Fc Tag, premium grade(NC1-H5257) is expressed from human 293 cells (HEK293). It contains AA Gln 22 - Asn 254 (Accession # <u>AAH64806</u>).

#### Predicted N-terminus: Gln 22

It is produced under our rigorous quality control system that incorporates a comprehensive set of tests including sterility and endotoxin tests. Product performance is carefully validated and tested for compatibility for cell culture use or any other applications in the early preclinical stage. When ready to transition into later clinical phases, we also offer a custom GMP protein service that tailors to your needs. We will work with you to customize and develop a GMP-grade product in accordance with your requests that also meets the requirements for raw and ancillary materials use in cell manufacturing of cell-based therapies.

## **Molecular Characterization**

NKp46(Gln 22 - Asn 254) Fc(Pro 100 - Lys 330) AAH64806 P01857

This protein carries a human IgG1 Fc tag at the C-terminus.

The protein has a calculated MW of 53.0 kDa. The protein migrates as 60-66 kDa under reducing (R) condition (SDS-PAGE) due to glycosylation.

#### Endotoxin

**SDS-PAGE** 

Less than 0.01 EU per  $\mu g$  by the LAL method.

# Sterility

Negative

# Mycoplasma

Negative.

### Purity

>95% as determined by SDS-PAGE.

>90% as determined by SEC-MALS.

#### Formulation

Lyophilized from 0.22 µm filtered solution in 50 mM Tris, 100 mM Glycine, 25 mM Arginine, 10 mM NaCl, pH7.5 with trehalose as protectant.

Contact us for customized product form or formulation.

#### Reconstitution

Please see Certificate of Analysis for specific instructions.

For best performance, we strongly recommend you to follow the reconstitution protocol provided in the CoA.


#### Storage

For long term storage, the product should be stored at lyophilized state at -20°C or lower.

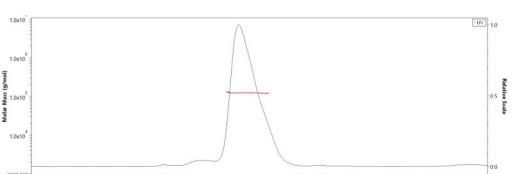
Please avoid repeated freeze-thaw cycles.

This product is stable after storage at:

- -20°C to -70°C for 12 months in lyophilized state;
- -70°C for 3 months under sterile conditions after reconstitution.



# **SEC-MALS**



10.0	15.0	20.0	25.0
	time (min)		
	10.0		time (min)

Human NKp46, Fc Tag, premium grade on SDS-PAGE under reducing (R) condition. The gel was stained with Coomassie Blue. The purity of the protein is greater than 95%.

The purity of Human NKp46, Fc Tag, premium grade (Cat. No. NC1-H5257) is more than 90% and the molecular weight of this protein is around 115-130 kDa verified by SEC-MALS. <u>Report</u>

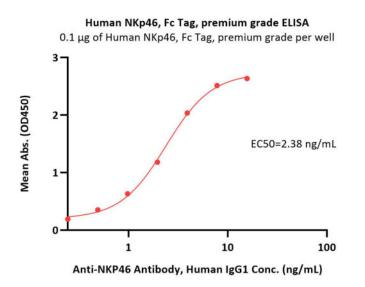




Catalog # NC1-H5257



#### **Bioactivity-ELISA**



Immobilized Human NKp46, Fc Tag, premium grade (Cat. No. NC1-H5257) at 1  $\mu$ g/mL (100  $\mu$ L/well) can bind Anti-NKP46 Antibody, Human IgG1 with a linear range of 0.2-4 ng/mL (QC tested).

## Background

Natural cytotoxicity triggering receptor 1 (NCR1) is also known as Natural killer cell p46-related protein (NK-p46), Lymphocyte antigen 94 homolog (LY94), CD antigen CD335, which belongs to the natural cytotoxicity receptor (NCR) family. NCR1 contains two Ig-like (immunoglobulin-like) domains. NCR1 interacts with CD247 and FCER1G. NCR1 / CD335 may contribute to the increased efficiency of activated natural killer (NK) cells to mediate tumor cell lysis.

#### **Clinical and Translational Updates**



>>> www.acrobiosystems.com

