Biotinylated Human HLA-A*33:03&B2M Monomer Protein (Peptide free, MALS verified)

Catalog # HLM-H82W2



Synonym

XELAEV_18025498mg

Source

Biotinylated Human HLA-A*33:03&B2M Monomer Protein(HLM-H82W2) is expressed from human 293 cells (HEK293). It contains AA Gly 25 - Thr 305 (HLA-A*03:03) & Ile 21 - Met 119 (B2M) (Accession # AAA79865.1 (HLA-A*03:03) & P61769-1 (B2M)).

Predicted N-terminus: Gly 25 & Ile 21

Molecular Characterization

This protein carries a polyhistidine tag at the C-terminus, followed by an Avi tag (AvitagTM).

The protein has a calculated MW of 39.4 kDa and 15.7 kDa. The protein migrates as 43-48 kDa and 16 kDa when calibrated against <u>Star Ribbon Prestained Protein Marker</u> under reducing (R) condition (SDS-PAGE) due to glycosylation.

Labeling

Biotinylation of this product is performed using AvitagTM technology. Briefly, the single lysine residue in the Avitag is enzymatically labeled with biotin.

Protein Ratio

Passed as determined by the HABA assay / binding ELISA.

Endotoxin

Less than 1.0 EU per µg by the LAL method.

Purity

>95% as determined by SDS-PAGE.

>90% as determined by SEC-MALS.

Formulation

Lyophilized from $0.22~\mu m$ filtered solution in PBS, pH7.4 with trehalose as protectant.

Contact us for customized product form or formulation.

Reconstitution

Please see Certificate of Analysis for specific instructions.

For best performance, we strongly recommend you to follow the reconstitution protocol provided in the CoA.

Storage

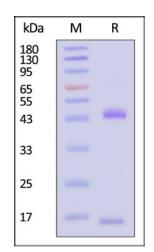
For long term storage, the product should be stored at lyophilized state at -20°C or lower.

Please avoid repeated freeze-thaw cycles.

This product is stable after storage at:

- -20°C to -70°C for 12 months in lyophilized state;
- -70°C for 3 months under sterile conditions after reconstitution.

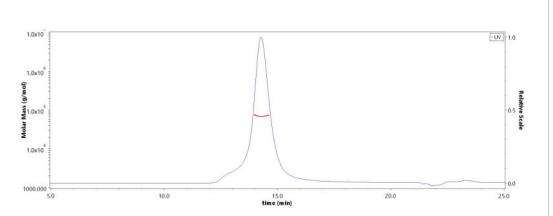
SDS-PAGE



under reducing (R) condition. The gel was stained with Coomassie Blue. The purity of the protein is greater than 95% (With <u>Star Ribbon Pre-stained Protein Marker</u>).

Bioactivity-ELISA

SEC-MALS



The purity of Biotinylated Human HLA-A*33:03&B2M Monomer Protein (Cat. No. HLM-H82W2) is more than 90% and the molecular weight of this protein is around 58-78 kDa verified by SEC-MALS.

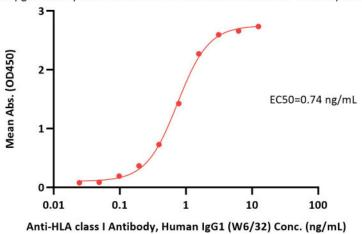
Report

Biotinylated Human HLA-A*33:03&B2M Monomer Protein (Peptide free, MALS verified)

Catalog # HLM-H82W2

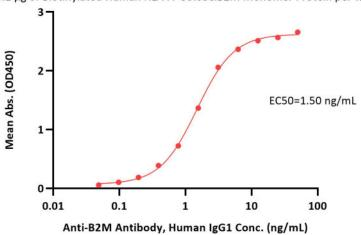


Biotinylated Human HLA-A*33:03&B2M Monomer Protein ELISA 0.1 μg of Biotinylated Human HLA-A*33:03&B2M Monomer Protein per well



Immobilized Biotinylated Human HLA-A*33:03&B2M Monomer Protein (Cat. No. HLM-H82W2) at 1 μ g/mL (100 μ L/well) on streptavidin (Cat. No. STN-N5116) precoated (0.5 μ g/well) plate can bind Anti-HLA class I Antibody, Human IgG1 (W6/32) with a linear range of 0.02-2 μ g/mL (QC tested).

Biotinylated Human HLA-A*33:03&B2M Monomer Protein ELISA 0.1 μ g of Biotinylated Human HLA-A*33:03&B2M Monomer Protein per well



Immobilized Biotinylated Human HLA-A*33:03&B2M Monomer Protein (Cat. No. HLM-H82W2) at 1 μ g/mL (100 μ L/well) on streptavidin (Cat. No. STN-N5116) precoated (0.5 μ g/well) plate can bind Anti-B2M Antibody, Human IgG1 with a linear range of 0.05-3 ng/mL (Routinely tested).

Clinical and Translational Updates

